
QUICK REFERENCE GUIDE > RB90S64MKIW1 Date: 17.12.2024 > 1

# 90cm Series 9 Integrated CoolDrawer Multitemperature Drawer

Series 9 | Integrated

Panel Ready

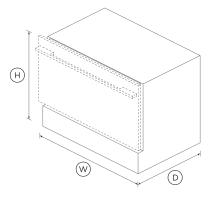


Use your CoolDrawer $^{\rm M}$  as a refrigerator, pantry or freezer with the push of a button. Customise with cabinetry or a stainless steel panel.\*

- Customise with your own kitchen cabinetry or purchase our stainless steel door panel accessory
- Variable Temperature Zone lets you change between five different food modes - fridge, freezer, pantry, chill and wine

## **DIMENSIONS**

Height	640 mm
Width	855 mm
Depth	557 mm



## **FEATURES & BENEFITS**

## Fridge

The ideal storage for most foods such as fruit, vegetables, dairy products and drinks. The compact upper storage tray is a perfect place for sensitive foods while the tall bin is ideal for large bottles and containers.

#### Pantry

Designed for foods that require a cool, dark place for storage, such as tropical fruits, tomatoes and cereals.

#### Freezer

Ideal for general frozen food storage with the added flexibility of three freezer functions - bottle chill, fast freeze and deep freeze. Freezer mode is set at -18°C for longer-term storage of frozen items.

#### Wine

Wine Mode is ideal for long term storage of all wine at 12°C, or short term storage at 7°C for white wine and 15°C for red wine.

#### Chill

Chill Mode sets the compartment to a temperature ideal for highly perishable meats, poultry and seafood. Chill Mode sets the compartment at -0.5°C, just above the freezing temperature for meat.

## **SPECIFICATIONS**

## Accessories (sold separately)

Door panel set stainless steel	RD90649
Handle kit Classic	AHCLRD909
Handle kit Contemporary round, aluminium	AHSRB90S
Handle kit Contemporary square fine, aluminium	AHD5RD909
Handle kit Contemporary square fine, black	AHD5RD90SE
Handle kit Professional round flush	AHP3RD909

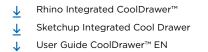
# Capacity

Total gross capacity	123 L
Volume	104 L
Volume variable temperature compartment	104 L

## Consumption

QUICK REFERENCE GUIDE > RB90S64MKIW1 Date: 17.12.2024 > 2

Energy rating	4 star (Refrigerator), 2	Pantry Wine	•
	star (Freezer)	wille	·
Energy usage	163kWh/year (Refrigerator), 328kWh/year (Freezer)	Warranty	
In-use energy carbon emissions estimate	106.2kgCO2e/ year (Refrigerator), 213.7kgCO2e/ year (Freezer)	Sealed system parts only	5 years
		SKU	25282
Features			
Customisable storage container	•	The product dimensions and specifications in this product and model. Under our policy of continuous	
Keylock	•	dimensions and specifications may change at any t	
Touch control glass interface	•	check with Fisher & Paykel's Customer Care Centre	
Variable temperature control	•	correctly describes the model currently available. © Fisher & Paykel Appliances Ltd 2020	
Freezer Features		Other product downloads available at fishe	erpaykel.com
Freezer Features  Drawer alarm	•		erpaykel.com
			erpaykel.com
	•	<ul> <li>2D-DWG Integrated CoolDrawer™</li> <li>2D-DWG Integrated Cool Drawer</li> </ul>	erpaykel.com
Drawer alarm		<ul> <li>2D-DWG Integrated CoolDrawer™</li> <li>2D-DWG Integrated Cool Drawer</li> <li>2D-DXF Integrated CoolDrawer™</li> </ul>	erpaykel.com
Drawer alarm	• 	<ul> <li>2D-DWG Integrated CoolDrawer™</li> <li>2D-DWG Integrated Cool Drawer</li> <li>2D-DXF Integrated CoolDrawer™</li> <li>2D-DXF Integrated Cool Drawer</li> </ul>	erpaykel.com
Product dimensions  Depth	557 mm	<ul> <li>2D-DWG Integrated CoolDrawer™</li> <li>2D-DWG Integrated Cool Drawer</li> <li>2D-DXF Integrated CoolDrawer™</li> <li>2D-DXF Integrated Cool Drawer</li> <li>Archicad Integrated Cool Drawer</li> </ul>	erpaykel.com
Product dimensions  Depth Height	640 mm	<ul> <li>2D-DWG Integrated CoolDrawer™</li> <li>2D-DWG Integrated Cool Drawer</li> <li>2D-DXF Integrated CoolDrawer™</li> <li>2D-DXF Integrated Cool Drawer</li> <li>Archicad Integrated Cool Drawer</li> <li>Data Sheet Integrated Cool Drawer</li> </ul>	
Product dimensions  Depth		<ul> <li>2D-DWG Integrated CoolDrawer™</li> <li>2D-DWG Integrated Cool Drawer</li> <li>2D-DXF Integrated CoolDrawer™</li> <li>2D-DXF Integrated Cool Drawer</li> <li>Archicad Integrated Cool Drawer</li> <li>Data Sheet Integrated CoolDrawer</li> <li>Energy Label Integrated CoolDrawer™</li> </ul>	
Product dimensions  Depth Height	640 mm	2D-DWG Integrated CoolDrawer™  2D-DWG Integrated Cool Drawer  2D-DXF Integrated CoolDrawer™  2D-DXF Integrated Cool Drawer  Archicad Integrated Cool Drawer  Data Sheet Integrated Cool Drawer  Energy Label Integrated CoolDrawer™  Energy Label	
Product dimensions  Depth Height Width	640 mm	2D-DWG Integrated CoolDrawer™  2D-DWG Integrated Cool Drawer  2D-DXF Integrated CoolDrawer™  2D-DXF Integrated Cool Drawer  Archicad Integrated Cool Drawer  Data Sheet Integrated Cool Drawer  Energy Label Integrated CoolDrawer™  Energy Label  Service & Warranty	
Product dimensions  Depth  Height  Width  Variable Temp Compartment	640 mm	2D-DWG Integrated CoolDrawer™  2D-DWG Integrated Cool Drawer  2D-DXF Integrated CoolDrawer™  2D-DXF Integrated Cool Drawer  Archicad Integrated Cool Drawer  Data Sheet Integrated Cool Drawer  Energy Label Integrated CoolDrawer™  Energy Label  Service & Warranty  Installation Guide	4
Product dimensions  Depth Height Width	640 mm	2D-DWG Integrated CoolDrawer™  2D-DWG Integrated Cool Drawer  2D-DXF Integrated CoolDrawer™  2D-DXF Integrated Cool Drawer  Archicad Integrated Cool Drawer  Data Sheet Integrated Cool Drawer  Energy Label Integrated CoolDrawer™  Energy Label  Service & Warranty  Installation Guide  Installation Guide - Framed Cabinetry	4
Product dimensions  Depth  Height  Width  Variable Temp Compartment	640 mm	2D-DWG Integrated CoolDrawer™  2D-DWG Integrated Cool Drawer  2D-DXF Integrated CoolDrawer™  2D-DXF Integrated Cool Drawer  Archicad Integrated Cool Drawer  Data Sheet Integrated Cool Drawer  Energy Label Integrated CoolDrawer™  Energy Label  Service & Warranty  Installation Guide  Installation Guide - Framed Cabinetry	4



## Where applicable:

25282

All appliances use energy, and energy usage typically generates carbon emissions. Fisher & Paykel Appliances' In-use Energy Carbon Emissions Estimate indicates carbon emissions from a product's in-use energy. This is calculated either annually or per cycle, using the product's market-specific energy label energy consumption data multiplied by the carbon emissions factor for energy in your country or region.

Our In-use Energy Carbon Emissions Estimate is designed to assist customers in making informed purchasing decisions when comparing different Fisher & Paykel products. For example, a heat pump dryer typically has a lower In-use Energy Carbon Emissions Estimate than a vented dryer.

