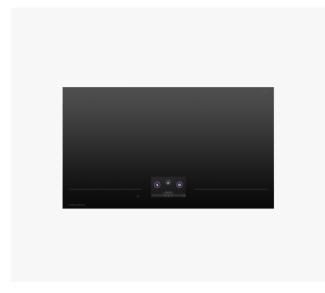
QUICK REFERENCE GUIDE > C1926DTB4

92cm Series 11 Full Surface Induction Hob

Series 11 | Minimal

Black Glass



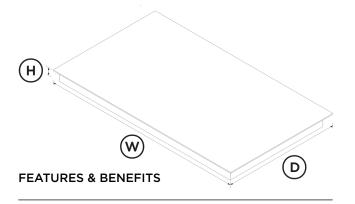
With precise induction control, this full-surface hob brings ultimate flexibility, with the ability to place cookware anywhere on the surface.

- Place up to six pots or pans at once, anywhere within the cooking zone
- Large, high-resolution touchscreen displays the positions of the cookware
- Immediate heat response and extremely accurate temperature control

 Hob remains cool to touch until a pot or pan is placed on the surface

DIMENSIONS

Height	52 mm
Width	920 mm
Depth	530 mm



Cooking Without Boundaries

A large, seamless cooking surface allows you to arrange up to six pots or pans of any size and shape, anywhere within the cooking zone. Power can be individually adjusted using intuitive touchscreen controls and if a pot is moved, the display automatically updates.

Enhanced Features

PowerBoost and gentle heat functions deliver either very high or very low heat, fast, for specialised cooking tasks such as searing meat and melting chocolate. Every piece of cookware has an independent zone timer to keep you on track and help ensure food doesn't overcook or burn.

Cook With Confidence

Our large, high-resolution touchscreen provides an intuitive overview of cookware position, timers and heat settings, no matter where cookware is placed on the surface.

Safer Choice

Induction hobs only start heating your pot or pan once you've placed it on the ceramic surface and stop as soon as you remove it – so they are safer for everyone.

Easy Cleaning

The surface around your cookware stays cool when you cook, preventing baked-on spills and making cleaning up a breeze. The durable ceramic hob surface just needs a quick wipe after use to maintain its good looks.

Superior Efficiency

Less heat is wasted during induction cooking because only the cookware is heated, not the hob surface. This makes induction cooking more energy-efficient than electric or gas hobs.

Complementary Design

This full-surface induction hob complements the Fisher & Paykel kitchen appliance family. Able to be installed raised or flush, it has a sleek, single ceramic glass surface with intuitive touchscreen controls.

SPECIFICATIONS

Cleaning

Flat easy clean glass surface

QUICK REFERENCE GUIDE > CI926DTB4 Date: 25.08.2024 > 2

Surface hot indicators

Controls		
Auto cut-off timer for each zone	,	
Intuitive touchscreen display		
Minute timer		
Multi-language display		
Performance		
Auto heat reduce		
Gentle heat		
Heat settings	1:	
Induction cooking technology		
PowerBoost		
Power requirements		
Supply frequency	50 H	
Supply voltage	220 - 240 \	
Product dimensions		
Depth	530 mr	
Height	52 mr	
Width	920 mr	
Safety		
Keylock		
Day data ation avatam		

Pan detection system

Safety time out

Spillage auto off

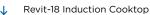
Warranty	
Parts and labour	5 years
Zone ratings	
PowerBoost	up to 3700W
Zones	
Number of zones	1
0.00	2222
SKU	82220

The product dimensions and specifications in this page apply to the specific product and model. Under our policy of continuous improvement, these dimensions and specifications may change at any time. You should therefore check with Fisher & Paykel's Customer Care Centre to ensure this page correctly describes the model currently available. © Fisher & Paykel Appliances Ltd 2020

Other product downloads available at fisherpaykel.com









Rhino-5 Induction Cooktop



Sketchup-8 Induction Cooktop



User Guide

Where applicable:

All appliances use energy, and energy usage typically generates carbon emissions. Fisher & Paykel Appliances' In-use Energy Carbon Emissions Estimate indicates carbon emissions from a product's in-use energy. This is calculated either annually or per cycle, using the product's market-specific energy label energy consumption data multiplied by the carbon emissions factor for energy in your country or region.

Our In-use Energy Carbon Emissions Estimate is designed to assist customers in making informed purchasing decisions when comparing different Fisher & Paykel products. For example, a heat pump dryer typically has a lower In-use Energy Carbon Emissions Estimate than a vented dryer.



A PEACE OF MIND SALE 24 Hours 7 Days a Week Customer Support

T 08000 886 605 Wwww.fisherpaykel.com