QUICK REFERENCE GUIDE > RF605QNUVB1

538L Series 7 Quad Door Refrigerator Freezer, Ice & Water

Series 7 | Contemporary

Black Stainless Steel | French hinge



With ample storage and a stylish contemporary design, this model will complement your kitchen perfectly.

- Recessed handles for a sleek look to complement any kitchen design
- ActiveSmart[™] technology helps keep food fresher for longer by constantly maintaining the ideal temperature

- Convenient access to fresh, chilled water and ice with slimline water dispenser and internal ice maker
- Variable Temperature Zone lets you change a compartment to Chill, Fridge, Soft Freeze or Freezer for optimal storage

DIMENSIONS

Height 1790 mm
Width 905 mm
Depth 688 mm

FEATURES & BENEFITS

Variable Temperature Zone

When it comes to optimal food preservation, one temperature does not fit all. Variable Temperature Zones give you full control over the way you care for food. At the touch of a button, easily convert the lower right compartment to Freezer, Soft Freeze, Chill or Fridge mode, to best suit different types of food. Adjust zones for maximum every day convenience, or change modes to provide additional chilling capacity for special occasions.

Chill Mode

Keep ready-to-eat food fresher for longer with Chill Mode (-1.5 to 0°C). Chill Mode is a perfect solution for everyday life. It keeps meats, poultry and fish as cool as possible, retaining vital freshness and helps food retain its condition for around three times longer than Fridge Mode. It's also great for entertaining. Set a zone to Chill Mode to quickly bring beverages down to serving temperature.

Soft Freeze Mode

Soft freeze (-10 to -6°C) is perfect for food that will be consumed soon – but not right away. Set a zone to Soft Freeze Mode and enjoy optimal food storage and everyday convenience. Soft frozen food requires only a quick thaw rather than a full defrost. It is the ideal setting for easy portioning, such as cut loaves of bread, soups and even cured meats, or for serving straight from the compartment.

Activesmart™ Foodcare

ActiveSmart™ Foodcare learns how you live. It is technology which understands how you use your refrigeratorand adjusts temperature, airflow and humidity inside to help keep food fresher for longer.

Complementary Design

Recessed handles and flat doors create a streamlined look to fit any kitchen aesthetic. With the choice of natural stainless steel or elegant black stainless steel, you can pick the finish that best complements your kitchen design.

Design Quality

Our refrigerators are designed and built using robust, quality materials, with stainless steel exteriors and solid glass for the interior shelving.

Ice Maker

Fresh ice is always available for you in a dedicated freezer bin. Simply turn it off when you need to free up freezer space, or during busy times, use the boost feature to increase ice production.

SPECIFICATIONS

Accessories (sold separately)

Water filter replacement

847200 - FWC3

Capacity

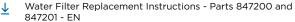
QUICK REFERENCE GUIDE > RF605QNUVB1 Date: 01.11.2024 > 2

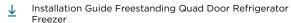
Total gross capacity	605 L	Bottle chill	•	Minimum air clearance - at rear	30 mm
Volume	538 L	Door alarm	•	Minimum air clearance - each side	20 mm
Volume freezer	98 L	Fast freeze	•	Minimum air clearance - on top	20 mm
Volume refrigerator	341 L	Full extension clear bins	3	Width	905 mm
Volume variable temperature compartment	99 L	Ice bin and scoop	•		
		Ice Boost	•		
		LED Lighting	•	Variable Temp Compartment	
Consumption				Chill	•
Energy rating	4 star			Freezer	•
		Performance		Fridge	•
		ActiveSmart™ Foodcare	•	Full extension clear bins	3
Features		Frost free	•	Soft freeze	•
Adjustable door shelves	6	Humidity control system	•		
Adjustable glass cantilevered shelves	•	Internal replacable water filter	•		
Adjustable glass shelves	4	Inverter controlled compressor	•	Warranty	
Cantilevered glass shelves	4	R600a refrigerant	•	Parts and labour	2 years
Covered door shelves	2	Sabbath mode	•	Sealed system parts only	5 years
Door alarm	•	Variable temperature compartment	•		
Front levelling feet	•	Variable temperature zones	1		
Fruit and vegetable bins	2			CKI	26552
Full extension runners	•			SKU	26552
Gallon door shelves	2	Power requirements			
LED lighting	•	Rated current	1.8 A	The product dimensions and specifications in this page apply to the specific product and model. Under our policy of continuous improvement, these dimensions and specifications may change at any time. You should therefore check with Fisher & Paykel's Customer Care Centre to ensure this page correctly describes the model currently available. © Fisher & Paykel	
Rear rollers	•	Supply voltage	220 - 240 V		
SmartTouch control panel	•				
Stackable bottle holders	4				
Ultra slim water dispenser	•	Product dimensions		Appliances Ltd 2020	
		Depth	688 mm		
Freezer Features		Height	1790 mm	Other product downloads available at fisherpaykel.com	
		Height to top of cabinet	1775 mm		
Automatic ice maker	•	Height to top of door	1790 mm	<u>↓</u> Energy Label Refrigeration	

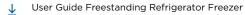
QUICK REFERENCE GUIDE > RF605QNUVB1 Date: 01.11.2024 > 3



Service & Warranty







Where applicable:

All appliances use energy, and energy usage typically generates carbon emissions. Fisher & Paykel Appliances' In-use Energy Carbon Emissions Estimate indicates carbon emissions from a product's in-use energy. This is calculated either annually or per cycle, using the product's market-specific energy label energy consumption data multiplied by the carbon emissions factor for energy in your country or region.

Our In-use Energy Carbon Emissions Estimate is designed to assist customers in making informed purchasing decisions when comparing different Fisher & Paykel products. For example, a heat pump dryer typically has a lower In-use Energy Carbon Emissions Estimate than a vented dryer.



A PEACE OF MIND SALE 24 Hours 7 Days a Week Customer Support

T 0800 372 273 Wwww.fisherpaykel.com