
QUICK REFERENCE GUIDE > RS6121VL2K1

61cm Series 11 Integrated Column Wine Cabinet

Series 11 | Integrated

Panel Ready | Left hinge



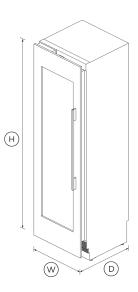
Create a wine collector's ultimate kitchen with a panel ready Column Wine Cabinet that seamlessly integrates into your kitchen design.*

- Customise with your own front panel and handle to match your kitchen cabinetry
- A generous 91 bottle capacity, with optional display capability for your favourite bottles
- Two independent Variable Temperature Zones, each with four wine modes to create the best environment for any varietal

 Pair with Integrated Column Refrigerators and Freezers or install separately to suit your kitchen design

DIMENSIONS

Height 2134 mm
Width 603 mm
Depth 610 mm



FEATURES & BENEFITS

The Perfect Fit

Customise your Integrated Column Wine Cabinet with a door panel that matches your kitchen cabinetry, or purchase our stainless steel door panel accessory. You can also choose your preferred handle style, opt for left or right hinge, as well as mix and match with other Integrated Column Refrigerator and Freezer models.

Optimal Wine Care

To provide the optimal storage environment for your collection, your Integrated Column Wine Cabinet has been engineered to maintain a consistent temperature throughout both zones. An activated carbon filter in each compartment clears the air of pollutants to ensure your wine is perfectly cared for.

Precise Temperature Control

Four specially developed wine modes provide optimal temperatures for serving and cellaring different types of wine. Red, White, Sparkling and Cellar modes ensure that each bottle gets the care it needs to be enjoyed at its best. You can also adjust manually in 0.5°C increments between 6-18°C.

Reduced Vibration

Vibration can dull flavor and cause other unwanted issues in wine. With a quiet, low vibration compressor, full-extension slides with white oak shelving, and other strategically chosen absorptive materials, the Integrated Column Wine Cabinet carefully maintains the flavour profile of every drop.

Customisable Lighting

The tinted glass door effectively filters out UV light, allowing your wine to mature at its natural pace. LED lighting provides four beautiful illumination options to showcase the highlights of your collection, from a candlelit ambience to a brilliant display lighting. Display mode automates the lighting cycle to show off your collection on special occasions.

Curate Your Collection

Showcase your collection with accessories for our Integrated Column Wine Cabinet. Independent cradles can be adjusted to create your ideal display angle, while a water-based pencil and aluminium labels offer a stylish way to catalogue your wine.

SPECIFICATIONS

Accessories (included)

Joiner Kit	AJ-RS21LR
Accessories (sold separately)	
Door panel stainless steel Wine cabinet	Left hinge RD6121VL4, Right hinge RD6121VR4
Handle kit Classic	AHCLRDSF
Handle kit Contemporary round	AHSRDSF
Handle kit Contemporary square fine, aluminium	AHD5RDSF
Handle kit Contemporary square fine, black	AHD5RDSFB
Handle kit Professional round flush	AHP3RDSF
Joiner kit	AJRS35LR
Toe kick stainless steel 1067mm	AKRS10710
Toe kick stainless steel 1220mm	AKRS12210
Toe kick stainless steel 1372mm	AKRS13710
Toe kick stainless steel 1524mm	AKRS15210
Toe kick stainless steel 610mm	AKRS06110
Toe kick stainless steel 762mm	AKRS7610
Wine display kit (four cradles and rail with positioning guide)	ADV4
Wine display label Kit (14 labels with white pencil)	ALV14
Wine filter odour kit	863974
Capacity	
Number of bottles	91
Volume	376 L

Features

₹	Air filter lower compartment
_	Air filter upper compartment
	Door alarm
	Full extension display shelf
•	Full extension storage racks
t I	LED ceiling lighting
=	LED side lighting
=	Low vibration compressor
=	Precision ball-bearing runner mounted r
	Rated load for slide runners
3	Smart appliance
=	SmartTouch interface at counter height
ł	Soft-mounted wine racks
)	UV tempered glass door
)	
)	
)	Performance
)	ActiveSmart™ wine care
)	Dual evaporator
ı	Inverter controlled compressor
	Noise emissions
•	Noise Emissions Class
ı	Sabbath mode
	Variable temperature zones
_	Variable wine modes

Rated current 10 A Supply frequency 50 Hz 220-240 V Supply voltage

Air filter lower compartment	•
Air filter upper compartment	•
Door alarm	•
Full extension display shelf	1
Full extension storage racks	13
LED ceiling lighting	•
LED side lighting	•
Low vibration compressor	•
Precision ball-bearing runner mounted racks	•
Rated load for slide runners	40 kg

ActiveSmart™ wine care	•
Dual evaporator	•
Inverter controlled compressor	•
Noise emissions	42 dBA
Noise Emissions Class	D
Sabbath mode	•
Variable temperature zones	2
Variable wine modes	Red, White,

Sparkling, Cellar

Product dimensions

Dept	h	610 mm
Heigh	nt	2134 mm
Widt	h	603 mm

Warranty

Parts and labour	2 years
Sealed system parts only	5 years

SKU	25743
-----	-------

The product dimensions and specifications in this page apply to the specific product and model. Under our policy of continuous improvement, these dimensions and specifications may change at any time. You should therefore check with Fisher & Paykel's Customer Care Centre to ensure this page correctly describes the model currently available. © Fisher & Paykel Appliances Ltd 2020

Other product downloads available at fisherpaykel.com

2D-DWG Integrated Refrigeration - K05 Hinge 2D-DXF Integrated Refrigeration - K05 Hinge

2D-DXF Panel Preparation

Service & Warranty Installation Guide Toe Kick

Installation Guide Integrated Column Refrigerator

Planning Guide Integrated Refrigeration EN

Revit Wine Cabinet

Rhino Wine Cabinet

Rhino Wine Cabinet with Door Panel and Contemporary Round Handle

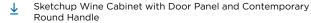
QUICK REFERENCE GUIDE > RS6121VL2K1 Date: 02.12.2024 > 3



Rhino Wine Cabinet with Door Panel and Contemporary Square Handle



Sketchup Wine Cabinet



Sketchup Wine Cabinet with Door Panel and Contemporary Square Handle



User Guide

Where applicable:

All appliances use energy, and energy usage typically generates carbon emissions. Fisher & Paykel Appliances' In-use Energy Carbon Emissions Estimate indicates carbon emissions from a product's in-use energy. This is calculated either annually or per cycle, using the product's market-specific energy label energy consumption data multiplied by the carbon emissions factor for energy in your country or region.

Our In-use Energy Carbon Emissions Estimate is designed to assist customers in making informed purchasing decisions when comparing different Fisher & Paykel products. For example, a heat pump dryer typically has a lower In-use Energy Carbon Emissions Estimate than a vented dryer.



A PEACE OF MIND SALE 24 Hours 7 Days a Week Customer Support

T 1300 650 590 Wwww.fisherpaykel.com