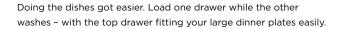
Double DishDrawer Dishwasher, Tall, Sanitize

Series 7 | Contemporary

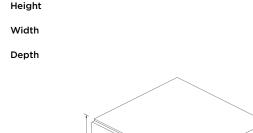
White

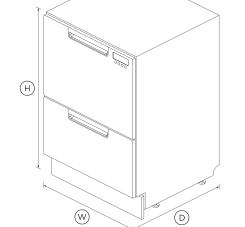




- Six wash programs, as well as additional Quick wash, Sanitize and Extra Dry options
- Flexible racking can be folded down to fit bigger dishes

DIMENSIONS





FEATURES & BENEFITS

Ease of use

DishDrawer[™] Dishwashers are as easy to open and close as kitchen drawers and can be conveniently positioned at bench height for ease of loading and minimal bending. Flexible racking allows you to make adjustments to fit in a variety of dishes.

Independent Wash

With the ability to use both drawers independently and select different wash programs the DishDrawer™ Dishwasher can wash everything from fine glass and crystal to heavily soiled pots and pans.

Quick, Sanitize and Extra Dry options

The Quick wash modifier delivers a faster wash while maintaining performance. The Sanitize option provides extra protection killing 99.9% of bacteria in the final rinse. The Extra Dry setting is perfect for plastic dishes.

Quiet performer

34 - 36 3/8 "

Running at a very low decibel rating, these DishDrawer™ dishwashers do their job without making a fuss. The combination of intelligent technology and simple mechanics means greater reliability and excellent wash performance.

SPECIFICATIONS

Accessories (included)

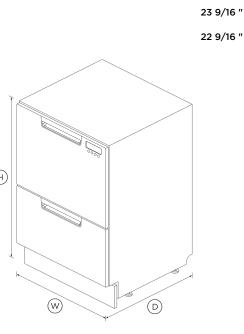
Cutlery basket	•
Kickstrip	true
Knife clip and multipurpose clip	•

Accessories (sold separately)

Handle kit Contemporary round, aluminium	Part number
	81674

Capacity and loading

12.25" (top) 11" (bottom)
•
•
•
14
14



QUICK REFERENCE GUIDE > DD24DCTW9 N

Consumption

Energy usage	265kWh/year
In-use energy carbon emissions estimate	97.1kgCO2e/year
Water usage (per wash cycle)	3.44 gal running
	both tubs
Controls	
Electronic fault/Diagnostic indicator	•
End of cycle beeps	•
Energy saving delay start option of up to 12 hours	•
Keylock	•
Rinse aid indicator light	•
Features	
Fan assisted drying	•
Flow through detergent dispenser	•
Quiet operation	•
SmartDrive™ technology	•
Performance	
Noise on standard cycle top drawer	42 dBA
Power Requirements	
Amperage	10A
Electric circuit	3 wire
Rated current	15 A
Supply frequency	60Hz

Supply voltage	100 - 120V
Product Dimensions	
Depth	22 9/16 "
Height	34 - 36 3/8 "
Width	23 9/16 "
Warranty	
Parts and labor	Limited 2 years
Wash Program Modifiers	
Extra Dry	
Quick	•
Sanitise	•
Wash modifiers	3
Wash Programs	
Delicate	
Fast	•
Heavy	•
Medium	
Normal eco	•
Rinse	•

Water connection

Water pressure Water supply	30kPa - 1000 kPa 3/8" to suit Male Compression Fitting
sku	82329

The product dimensions and specifications in this page apply to the specific product and model. Under our policy of continuous improvement, these dimensions and specifications may change at any time. You should therefore check with Fisher & Paykel's Customer Care Centre to ensure this page correctly describes the model currently available. © Fisher & Paykel Appliances Ltd 2020

Other product downloads available at fisherpaykel.com

F	2D-DWG Double DishDrawer™ Dishwasher
Ł	2D-DXF Double DishDrawer™ Dishwasher
F	Data Sheet Double DishDrawer™ Dishwasher
F	Energy Label Double DishDrawer™ Dishwasher
Ŀ	Service & Warranty
	Installation Guide Double DishDrawer™ Dishwasher EN
_	Installation Guide Double DishDrawer™ Dishwasher EN
	Revit Double DishDrawer™ Dishwasher
	Rhino Double DishDrawer™ Dishwasher
	Sketchup Double DishDrawer™ Dishwasher
	Specification GuideDoubleDishDrawer™ Dishwasher
	User Guide DishDrawer™ Dishwasher EN

Where applicable:

Date: 09.07.2024 > 2

All appliances use energy, and energy usage typically generates carbon emissions. **Fisher & Paykel Appliances' In-use Energy Carbon Emissions Estimate** indicates carbon emissions from a product's in-use energy. This is calculated either annually or per cycle, using the product's market-specific energy label energy consumption data multiplied by the carbon emissions factor for energy in your country or region.

Our In-use Energy Carbon Emissions Estimate is designed to assist customers in making informed purchasing decisions when comparing different Fisher & Paykel products. For example, a heat pump dryer typically has a lower In-use Energy Carbon Emissions Estimate than a vented dryer.



A PEACE OF MIND SALE 24 Hours 7 Days a Week Customer Support T 1.888.936.7872 Wwww.fisherpaykel.com